

PPC4 Pressure Controller/Calibrator

The latest generation of pressure transfer standards provides maximum versatility and performance

Choose your interface, transducers and more for maximum versatility

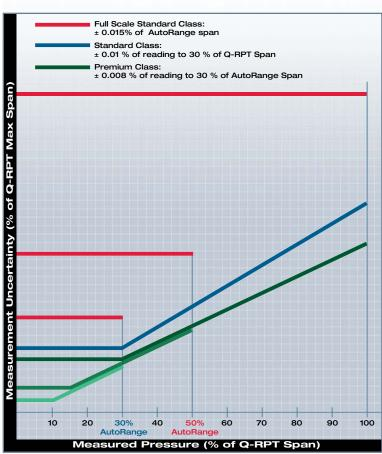
PPC4, DHI's fifth generation pressure controller/calibrator, continues to break new ground with an unprecedented combination of high end performance, operational versatility and long term reliability.

Now you can choose your local user interface to best fit your application and budget. If you are a bench top user, the new graphic color display with point-and-click navigation will streamline your pressure calibration and testing tasks. Or, if PPC4 spends most of its time interfaced with a computer, choose the basic front panel. Both the basic PPC4 and PPC4-ui with advanced local user interface include standard remote interfaces and a front panel USB connection with free "cockpit" software for instant PC plug-and-play functionality.

PPC4 includes individually characterized, quartz reference pressure transducer (Q-RPT) modules to precisely measure and control pressure. DHI's Q-RPTs come with a choice of three performance and cost levels, from the unparalleled precision of Premium class to the new, economical Full Scale Standard class.

The AutoRange[™] feature supports infinite ranging, quickly and simply optimizing speed, measurement uncertainty, control limits and safety features for the exact range specified by the user.

Q-RPT measurement uncertainty (A7M example)



PPC4 takes the guess work out of uncertainty determination. It has the ability to calculate and display measurement uncertainty real time.

Ultra high performance with patented pressure control

You need stable and precise control while performing your calibrations and tests. Our patented positive shut-off pressure control gives 50:1 control turndown delivering real, useable rangeability relative to other controllers that most often have % full scale control error. PPC4's dynamic control precision turndown is the key to extreme rangeability.

Broad workload coverage

PPC4's open architecture allows nearly limitless system configurations to adapt to your specific application's requirements. With PPC4 you have one controller with a complete and affordable solution.

Reliability and ruggedness

PPC4 carries on the PPC line's tradition of combining very high end performance with ruggedness and reliability.

With all of this, PPC4 delivers the performance and features needed to face a new generation of pressure calibration and test challenges in calibration labs, instrument shops and automated test stands.

Q-RPT quartz reference pressure transducers deliver premium performance

PPC4's outstanding pressure measurement specifications are made possible by DHI's exclusive quartz reference pressure transducer (Q-RPT) modules.

Q-RPTs measure pressure by measuring the change in the natural oscillating frequency of a quartz crystal with pressure induced stress. To be qualified for use in a Q-RPT module, each transducer is individually evaluated and characterized using automated primary pressure standards. Only transducers exhibiting required levels of linearity, repeatability and stability make it. A proprietary compensation model, derived from 20+ years experience with thousands of quartz pressure transducers, is applied to optimize the metrological characteristics. Full Scale Standard (f), Standard (s) and Premium (p) Q-RPT modules are available to fit your performance and budgetary requirements (see page 10).

Q-RPT modules integrate the quartz transducer into a rigid, standardized assembly that protects the critical measuring elements from undesired connecting stresses. Modules include valves to support AutoZeroing, measurement mode changes and switching of the active Q-RPT.

Dynamic atmospheric pressure compensation, using an independent on-board barometer, allows instantaneous switching between absolute, gauge and bidirectional gauge modes at any time with no significant effect on measurement uncertainty. The barometer is used only to measure the small variations in atmospheric pressure that occur during gauge mode operation, so its absolute error and drift over time do not contribute to measurement uncertainty, and it does not require formal calibration. No additional hardware or options are needed to support both absolute and gauge modes with a single Q-RPT.

Infinite Ranging and AutoRange

There's a lot more to covering a wide range of test devices with a single pressure controller than "percent of reading" measurement uncertainty. **Infinite Ranging** and **AutoRange** are significant new steps in making single pressure controllers and monitors cover a broad range of unit under test (UUT) ranges without compromise.

AutoRange automatically adjusts all operating parameters to the exact user specified range without requiring operator judgment. It protects against accidental overpressure by setting upper limit alarm and shut off and it allows frequently used operating setups (unit, mode, range) to be preset and saved for instant recall.

In addition to range specific measurement uncertainty, PPC4 offers the full pressure control and feature adaptability that are needed for true rangeability in test and calibration applications.

Q-RPT module advantages

In addition to outstanding metrological characteristics, Q-RPT modules offer the advantages of:

- · Negligible warm-up time
- · No gas species dependence
- Quartz element isolated from test medium
- · Minimal sensitivity to orientation



Infinite Ranging gives PPC4 unprecedented versatility

Because of Infinite Ranging, PPC4 can adapt to a wide variety of devices to be tested. With the easy-to-use AutoRange function, a few simple key strokes or a single remote command string at the start of a test adapt every feature of the controller to optimize it for a specific user specified range. Just enter the maximum pressure, the measurement mode and, if desired, the full scale specification of the UUT, and:

- Q-RPT is selected. If there are several Q-RPTs in PPC4's system, the optimum Q-RPT to cover the defined range is automatically identified and selected.
- · Unit of measure is set.
- Absolute, gauge or bidirectional gauge measurement mode is activated.
- Display resolution is adjusted to the appropriate level.
- Pressure control limits are set to fit the range of operation.
- Overpressure limits are adjusted to automatically protect the unit under test for the actual range of operation.
- Measurement uncertainty is reduced proportionally to the selected range (Full Scale Standard and Premium Class Q-RPTs only).

One Technology - Multiple Solutions

PPC4 for bench top and computer controlled applications

Basic local user interface for the computer controlled environment



Adaptive local user interface

With PPC4 you choose the local user interface to best fit your application. For the bench top user, the powerful advanced user interface offers a color graphic display with point-and-click navigation. For computer controlled installations, save cost with the basic user interface designed for occasional use. In both cases, any PC can become an advance local user interface by connecting to the front USB port and running free "cockpit" software.

System expansion

Whatever PPC4 interface you choose, both offer a breadth of latitude in putting together an automated pressure calibration system. A PPC4 controller can be configured with one, two or no internal Q-RPT modules. Up to two external Q-RPTs contained in a DHI RPM4 Reference Pressure Monitor can also be easily integrated into the system.

When used as an external device, the RPM4 is connected by a 9-pin serial cable, which communicates via RS232. The RPM4 Q-RPTs then become part of PPC4 system and are managed by PPC4 transparently to the user. There is only one test connection for the system's full range of operation, eliminating the need for external valving or multiple test ports required by traditional solutions.

Wide pressure range

PPC4 controls pressure using DHI's patented, positive shut-off pressure control. Positive shut-off pressure control is recognized for its high reliability, very wide dynamic range and minimal gas consumption for even greater cost savings.

Thanks to positive shut-off pressure control, a PPC4 pressure controller has both the speed and precision to control pressure ranges in a 50:1 turn down ratio with a single pressure supply and a single controlled

pressure output. PPC4 offers 0.002 % of reading control down to 2 % of the controller's maximum pressure. This allows PPC4 to cover a very wide range without the deterioration in delivered pressure uncertainty at the low end that is found in other controllers.

PPC4's pressure control module owes its reliability to the use of low power solenoid valves with less than 0.5 mm displacement used at very low operating frequency.

Fifth generation positive shut-off pressure control also features improved low absolute pressure precision and supply shut-off capability to allow lower ultimate absolute pressures when setting zero.


PPC4 front panel USB connection provides easy access and use of "cockpit" software for full PC based plug-and-play functionality.

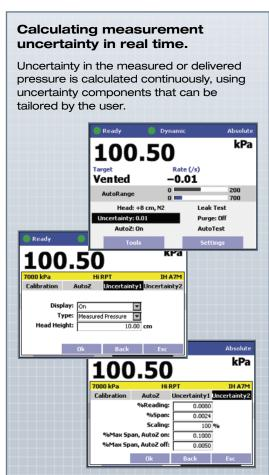
The basic and advanced PPC4 includes all the features you expect in today's state-of-the-art instruments:

- Rugged enough for mobile applications and standard shipment without special packaging
- Covers the absolute range of 1 kPa (0.15 psi) to 10 MPa (1,500 psi) and gauge equivalent, including very low differential pressures
- Control precision to ± 4 ppm of Q-RPT span, default ± 0.005 % of AutoRanged range
- Three different Q-RPT measurement classes available to fit different performance requirements
- Measured and delivered pressure uncertainties calculated real-time and available on remote and local interfaces
- Q-RPTs can be located in an external RPM4 so that PPC4 does not need to be shipped or removed for recalibration
- AutoRange feature optimizes and sets measurement, control and safety features for the specific range of the test being run with a few simple entries
- Dynamic and static control modes with default or user specified parameters
- Common remote command protocol with DHI PPC3 pressure controllers
- Front panel USB connection and free "cockpit" software for full PC based plug-and-play functionality.
- RS232 interface included, IEEE-488.2 optional
- Instantaneous switching between absolute, gauge and bidirectional gauge modes without added hardware or calibration requirements
- Instantaneous switching between control and measure modes with no pressure discontinuity
- Automated AutoZeroing while vented at atmospheric pressure
- 16 SI and US pressure units as well as user definable units
- Simple, objective pressure "ready/not ready" indicator with user adjustable criteria
- Automatic pressure head correction
- On-board, programmable calibration sequences with UUT tolerance testing
- Automated leak testing routines
- Valve drivers option for system design
- Automated self purging liquid trap (SPLT) accessory available for protection against liquid contamination
- Flash memory for simple and free embedded software upgrades from www.dhinstruments.com

... and much more.

Advanced local user interface for the bench top environment






Easy-to-use high performance pressure controller/calibrator

Open architecture - PPC4 system configuration examples



PPC4 A2M/G100K



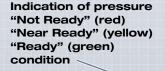
PPC4 A7M with RPM4 A3.5Ms/A350Ks

Examples of possible PPC4 system configurations include:

- A PPC4 with one or two built-in Q-RPTs to act as a stand-alone, "one box" controller/calibrator package.
- A PPC4 with no built-in Q-RPTs and an external RPM4 (with one or two Q-RPTs) to configure a system whose reference pressure measurement is remote from the controller. This configuration is ideal when possible differences in pressure between the controller and the test measurement location are a concern or when it is advantageous for the controller to be permanently installed, separately from the reference measurement devices.
- A PPC4 with no built-in Q-RPTs (utility sensor only) to act as low cost automated pressure setting and controlling device for use in a variety pressure calibration and test configurations. For example, as an automated pressure control component within a PG7000 piston gauge system.

PPC4-ui advanced user interface is equipped with an easy-to-read large color graphic display with point-and-click navigation. Its operation is fast and highly intuitive. The open architecture and external reference device provide versatility and ease in configuring and re-configuring a system.

PPC4-ui advanced user interface sports a fresh, clean, and uncomplicated front panel with a large display screen. PPC4 is easy to learn and use.



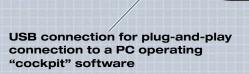
Value of controlled or measured pressure

Current deviation from target control value

Real time indication of uncertainty in current pressure



REMOTE



AutoRange



PPC4's AutoRange feature optimizes measurement, control and safety features for the specific range of the test being run with a few simple entries.

AutoTest



PPC4 supports setting up and running quick tests on the fly and creating and storing complex test sequences for recall and execution.

User preferences



PPC4's advanced user interface (ui) supports extensive user customization including screen saver, key press sounds, languages and secure access settings.



Automation and support

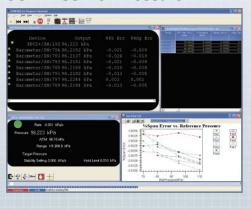
Integration made easy

PPC4 Command Interpreter



PPC4 Command Interpreter allows PPC4 to interpret and respond to custom remote commands, including commands used by other manufacturers. The feature can be used to make PPC4 emulate third party controllers, so that it can be used with test software written for controllers from other manufacturers. Thanks to the Command Interpreter, PPC4 can be easily implemented in an existing system, without requiring modifications to legacy software.

COMPASS® for Pressure



Rear panel of PPC4

Optional IEEE-488.2 interface



Multiple automation options with PPC4

From stand-alone, on-board calibration routines, to easy-to-use remote interfaces with third party emulation, to advanced, calibration software, PPC4 is geared to deliver the automation promise.

PPC4's high range turndown and open architecture make simple work of configuring a single automated system to cover a very wide range. Front panel USB and rear panel RS232 interfaces are included for communication with a remote computer. IEEE-488.2 interface is optional. Remote operation is supported by a complete set of easy-to-use, well documented command strings.

For those not desiring, or not in a position, to develop their own PC based software, DHI's COMPASS® for Pressure calibration software provides an off-the-shelf solution. COMPASS for Pressure has the power and flexibility to automate nearly any level of testing imaginable, including all aspects of test execution, data acquisition and report generation, whether for a bench top calibration system or a complete, multi-function sensor test stand.

DHI also offers, integrated, turnkey calibration systems, including pressure generation, control and data acquisition hardware in solutions ranging from mobile carts to attractive, small-footprint rack systems.

The support you need, when you need it

DHI's calibration, testing and repair services are dedicated to filling your needs quickly and at a fair cost while maintaining the unmatched level of quality that is our trademark.

DHI's calibration laboratories are accredited by the American Association for Laboratory Accreditation (A2LA) for conformance to ISO Guide 17025.

As a Fluke company, DHI has access to global calibration and repair facilities to keep your hardware in top working order.

If you need to arrange training for yourself or your staff, DHI can help there too. DHI courses provide a broad range of classes including principles and practices of pressure calibration; design, use, and calibration of piston gauges as well as analysis of their measurement

uncertainty. Classes are also available in the setup and operation of COMPASS® for Pressure calibration software; the operation and maintenance of a DHI molbloc/molbox system; and much more.

DHI's commitment to support provides additional benefits as well, including invitations to software user group meetings and conferences, periodic email bulletins and a company newsletter.

Summary specifications

General

Power requirements	85 to 264 VAC 50/60 Hz, 75 W max consumption			
Operating temperature range	15 to 35 °C			
Storage temperature range	- 20 to 70 °C			
Vibration	Meets MIL-T-28800D			
Weight	16.6 kg (36.5 lb)	16.6 kg (36.5 lb)		
Dimensions	PPC4: 19 cm H x 35 cm W x 41 cm D (7.5 in. x 13.8 in. x 16.1 in.)			
	PPC4-ui: 19 cm H x 35 cm W x 45 cm D (7.5 in. x 13.8 in. x 17.7 in.)			
Remote communication interfaces	RS232 (COM1, COM2), USB (front panel) Optional: IEEE-488.2			
Pressure ranges	Vacuum to 10 MPa (1,500 psi)			
Operating medium	Any clean, dry, non-corrosive gas			
Supply pressure	Maximum desired set pressure + 70 kPa (10 psi)			
Exhaust pressure	Atmosphere, vacuum for gauge pressure under 5 psi (35 kPa) and absolute equivalent			
Pressure connections	TEST (+), TEST (-): 1/8 in. NPT F	SUPPLY: 1/8 in.	NPT F	
	EXHAUST: 1/4 in. NPT F	ATM: 10-32	UNF	
Pressure limits	Maximum working test pressure: 103% Hi Q-RPT maximum			
	Maximum pressure on TEST port without damage: 115 % Hi Q-RPT maximum			
Utility sensor (if present)	Resolution: 0.001% of span Precision: 0.1% of span			

Pressure measurement

Warm up time	30 minute temperature stabilization recommended for best performance from cold power up.	
Resolution	To 1 ppm, user adjustable	
Compensated temperature range	5 to 35 °C	
Acceleration affect	± 0.008 % /g maximum, worst axis. Allows operation at ± 20° from reference plane without significant effect.	

Pressure control

HI Q-RPT span	0-2 MPa [0-300 psi]	3.5-7 MPa [500-1,000 psi]	10 MPa [1,500 psi]	
Modes and ready indication:				
Static mode Sets pressure to target within hold limit and shuts off control in a closed test volume. Presented the state of the state			osed test volume. Pressure is	
Dynamic mode	Sets pressure within hold limit and continuously adjusts pressure to remain at target value. Pressure is "ready" when inside hold limit.			
Control parameters	Hold limit, stability limit (default values can be adjusted by user)			
Control precision	± 4 ppm of Q-RPT span or ± 0.4 ppm of HI Q-RPT span, whichever is greater.			
Lowest controllable Gauge: pressure in dynamic mode	Zero set by automated venting. Lowest point above or below zero limited only by Q-RPT resolution and control precision.			
Absolute, negative gauge:	2 kPa	3 kPa	10 kPa	
Ultimate pressure (absolute, negative gauge)	Typically < 50 Pa (0.008 psi) absolute depending on 4 kPa vacuum source and test volume configuration.		4 kPa	
Typical pressure setting ready time (0.005 % hold limit, optimum volume)	15 to 30 s	15 to 30 s	15 to 35 s	
Slew time (ATM to FS with 50 cc test volume)	30 s	25 s	25 s	
Typical test volume	0 to 1,000 cc 0 to 500 cc		0 to 500 cc	

Summary specifications (cont.)

Q-RPTs classes available

Predicted one year stability ¹	± 0.005% of reading ⁵

	CLASS		
	Full Scale Standard (f)	Standard (s)	Premium (p)
Precision ²	± 0.011% of AutoRanged span ⁵	± 0.008 % of reading ⁶	± 0.005 % of reading ⁷
Measurement uncertainty ³	± 0.015 % of AutoRanged span ⁵	± 0.01 % of reading ⁶	± 0.008 % of reading ⁷
Delivered pressure uncertainty ⁴	± 0.016 % of AutoRanged span ⁵	± 0.011 % of reading ⁶	± 0.009 % of reading ⁷

- 1. Predicted Q-RPT measurement stability limit (k=2) over one year assuming regular use of AutoZero function. AutoZero occurs automatically in gauge mode whenever vented, by comparison with barometric reference in absolute mode. Absolute mode predicted one year stability without AutoZ is ± (0.005% Q-RPT span + 0.005%
- 2. Combined linearity, hysteresis, repeatability. Add + 1 Pa (0.00015 psi) in gauge mode with an Axxx (absolute) Q-RPT for the resolution and short term stability of the on-board barom
- 3. Maximum deviation of the Q-RPT indication from the true value of applied pressure including precision, predicted one year stability limit, temperature effect and calibration uncertainty, combined and expanded (k=2) following the ISO "Guide to the Expression of Uncertainty in Measurement."

 4. Maximum deviation of the PPC4 controlled pressure from the true value including measurement uncertainty
- and default dynamic control hold limit.
- % of AutoRanged span, but with AutoRanged span no lower than 30% of Q-RPT span (10% with BG15K and G15K). For example, if the Q-RPT is a Full Scale Standard A160K, the Measurement Uncertainty in pressure is 0.015% times the AutoRanged span for any AutoRanged span from 160 kPa to 48 kPa (160 kPa span x 30%) and 7.2 Pa (160 kPa span x 30% x 0.015%) for any AutoRanged span less than 48 kPa.

Note: DHI technical note 8050TN11 provides a detailed description of PPC4 Q-RPT uncertainties.

- 6. % of reading value times measured pressure from 100 to 30 % of Q-RPT span. Under 30 % of Q-RPT span, % of reading value times 30 % of Q-RPT span. For example, if the Q-RPT is a Standard A160K, the Measurement Uncertainty in pressure is 0.010% times the measured pressure to 48 kPa (160 kPa span x 30%) and 0.0048 kPa (160 kPa span x 30% x 0.01%) under 48 kPa.
- % of reading value times measured pressure from 100 to 30 % of AutoRanged span. Under 30% of AutoRanged span, % of reading value times 30% of AutoRanged span. If AutoRanged span is less then 30% of maximum Q-RPT span, % of reading values times measured pressure, or % of reading times 9% of Q-RPT span, whichever is greater. For example, if the Q-RPT is a Premium A160K and AutoRanged span is 160 kPa, span, whichever is greater. For example, in the Measurement Uncertainty in pressure is measured pressure x 0.008% to 48 kPa (160 kPa AutoRanged span x 30%) and 0.0038 kPa (160 kPa span x 30% x 0.008%) under 48 kPa. If the AutoRanged span is 100 kPa (greater than 30% of 160 kPa maximum Q-RPT span), the measurement uncertainty in pressure is measured pressure x 0.008% to 30 kPa (100 kPa AutoRanged span x 30%) and 0.0024 kPa (100 kPa span x 30% x 0.008%) under 30 kPa. If the AutoRanged span is 30 kPa (less than 30% of the 160 kPa maximum Q-RPT span), the measurement uncertainty in pressure is measured pressure x 0.008% to 14.4 kPa (160 kPa maximum Q-RPT span). Q-RPT span x 9%) and 0.0012 kPa (160 kPa maximum Q-RPT span x 9% x 0.008%) under 14.4 kPa.

Ordering information


Configuring a PPC4 Controller/Calibrator

- 1. Define the maximum controlled pressure required (up to 10 MPa).
- 2. Select the Q-RPT or utility sensor for the maximum pressure identified (see page 11) and choose its class (see above).
 - a. Full Scale Standard Q-RPT
 - b. Standard Q-RPT
 - c. Premium Q-RPT
 - d. Utility sensor
- 3. Select a Lo Q-RPT if desired
 - a. Full Scale Standard Q-RPT
 - b. Standard Q-RPT
 - c. Premium Q-RPT
- 4. Select the local user interface style
 - a. PPC4 for Basic (2 x 20 character, 10 key)
 - b. PPC4-ui for Advanced (color display, full keypad, point and click knob)
- 5. Assemble the controller elements into a model descriptor
 - Ex. PPC4 A7Mp/A700Ks, PPC4-ui A700Kf
- 6. Select options
 - a. Units SI or US nominal ranges
 - b. CE compliance
 - c. Remote interface add IEEE-488.2

PPC4 Model Examples			
Designator	Q-R Hi	PTs Lo	Local User Interface
PPC4-ui A10Mp/A2Mp	A10M, Premium class	A2M, Premium class	Advanced
PPC4-ui A350Ks	A350K, Standard class	None	Advanced
PPC4 A700Ku/A200Kp	None (A700Ku utility sensor)	A200K, Premium class	Basic
PPC4 A7Mu	None (A7Mu utility sensor)	None	Basic









PPC4 Quartz Reference Pressure Transducers (Q-RPTs) and Ranges

	SI Version		US Ve	ersion
Q-RPT Designator	Maximum Range [kPa] Absolute	Maximum Range [kPa] Gauge	Maximum Range [psi] Absolute	Maximum Range [psi] Gauge
A10M ¹ u	10,000	10,000	1,500	1,500
A7M ¹ u	7,000	7,000	1,000	1,000
A3.5M ¹	3,500	3,500	500	500
A2M ¹ u	2,000	2,000	300	300
A1.4M ¹	1,400	1,400	200	200
A700K ¹ u	700	700	100	100
A350K ¹	350	250	50	35
A200K ¹ u	200	100	30	15
A160K ¹	160	60	23	8
A100K ¹	110	10	16	1.5
G200K ²	-	200	-	30
G100K ²	-	100	-	15
G15K ²	-	15	-	2.2
BG15K ³	-	15	-	2.2
BA100K ⁴	70 to 110	-	10.2 to 16	-

- All Axxx Q-RPTs and utility sensors support absolute, gauge and negative gauge measurement modes.
- 2. All Gxxx Q-RPTs are gauge mode only
- BG15K is bidirectional gauge from 15 to + 15 kPa (-2.2 to + 2.2 psi).
- BA100K is a barometric range.
- u. Range available as utility sensor. A200K is to 300 kPa absolute, 200 kPa gauge.

Accessories

SPLT	3069823	Self purging liquid trap for PPC4 TEST port.
RPM4	3072483	Reference pressure monitor for external Q-RPTs and/or absolute mode AutoZ. (See RPM4 brochure, #3031143)
Case	3338097	Rugged, reusable molded shipping case
Rack Mount Kit	3338072	Rack mount kit for 19 in. rack. (4U)
PK-PPC-BG-DVU	3070389	Dual volume unit for use with BG15K Q-RPT
VA-PPC/MPC-REF, 220V VA-PPC/MPC-REF, 110V	3069597 3069495	Vacuum pump package for PPC EXHAUST port
RS232 (Non CE) Cable (CE Version)	2758335 3077381	9 pin, 2m for PPC4 COM1 or PPC4 to RPM4 connection
COMPASS ENH-SNGL for Pressure BAS-SNGL ENH-MULTI BAS-SITE	3070175 3071106 3072374 3072407	Software to automate testing, data acquisition, reporting and asset management

A complete DHI controller range

PPC4 covers pneumatic pressure up to 10 MPa (1,500 psi).

DHI's complete line of pressure controller/calibrators also includes:

PPCH-G: pneumatic pressure to 100 MPa (15,000 psi)

PPCH: hydraulic pressure to 200 MPa (30,000 psi)

The Q-RPT table provides a list of the Q-RPTs available to be included in a PPC4.

In an SI version, the nominal range is defined in and the default unit is kPa. Ranges in other units are the equivalent of the kPa ranges. In a US version, the nominal range is defined in and the default unit is psi. Ranges in other units are the equivalent of the psi ranges.

There are three classes of Q-RPT measurement specifications and most PPC4 Q-RPTs are available in all three classes (see page 10):

- Full Scale Standard class Q-RPTs are intended for applications in which the devices to be calibrated or tested have "% of full scale" uncertainty and require calibration standard uncertainty of ± 0.015 % or less. As the FS Standard Q-RPTs have the same 0.015 % of range uncertainty for any AutoRanged range down to 30 % of the maximum range of the Q-RPT, a single Q-RPT can cover a broad range of UUT ranges. FS Standard class Q-RPTs are also the most economical Q-RPTs available for PPC4, but you still get all of PPC4's outstanding features and unmatched pressure control. Full Scale Standard class Q-RPTs are indicated by "f" following the Q-RPT designator (for example, A7Mf).
- Standard class Q-RPTs are intended for applications in which the devices to be calibrated or tested may benefit from the use of a calibration standard whose uncertainty is "of reading" rather than being constant over a given range. With ± 0.01 % of reading measurement uncertainty and 0.008 % of reading precision, they are qualified to calibrate or test all but the very highest performance UUTs. Standard class Q-RPTs are indicated by "s" following the Q-RPT designator (for example, A10Ms).
- Premium class Q-RPTs define the state of the art in high end pressure transfer standards. They are intended for applications that require the highest possible performance. Premium class provides one year measurement uncertainty of ± 0.008 % of reading and 0.005 % of reading precision, with uncertainty turndown to 30 % of the maximum Q-RPT range so that a single Q-RPT can provide the same outstanding specs when operating in ranges well under the maxium Q-RPT range. Premium Q-RPTs are indicated by "p" following the Q-RPT designator (for example, A700Kp).



Total Solutions in Calibration

In 2007 DHI joined Fluke Precision Measurement (FPM). This exciting change allows us to provide our customers with enhanced services and the convenience of one-stop shopping.

FPM provides the broadest range of calibrators and standards, software, service, support and training in electrical, temperature, pressure and flow calibration.

Visit www.fluke.com/fpmcat for more information about FPM solutions.

Electrical calibration

Fluke calibrators, standards, bench digital multimeters, and much more



Temperature calibration

Temperature sources, references and standards for the laboratory and the field from Fluke's Hart Scientific division



Pressure calibration

Pressure controller/calibrators, reference pressure monitors, and automated mass handling piston gauge systems, from DH Instruments, a Fluke Company



Flow calibration

molbox1[™] gas flow calibration systems from DH Instruments, a Fluke Company



Due to a policy of continuous improvement, all specifications contained in this document are subject to change without notice. AutoRange, AutoTest, Command Interpreter,

COMPASS, Infinite Ranging, PPC4, RPM4, and SDS are trademarks, registered and otherwise, of DH Instruments, a Fluke Company. Products described in this brochure are protected by US and international patents and patents pending.

DH Instruments, a Fluke Company

4765 East Beautiful Lane Phoenix, AZ 85044-5318 USA

Tel: (602) 431-9100 Fax: (602) 431-9559

email: dhi@dhinstruments.com

Web access: http://www.dhinstruments.com



Fluke Europe B.V. P.O. Box 1186, 5602 BD

Eindhoven, The Netherlands In Europe/Middle East/Africa: Tel: +31 (0) 40 2675 408

email: FPM@fluke.com Web access: http://www.fluke.com

© 2008 DH Instruments, a Fluke Company

Printed in USA 6/2008 3322215 ENG Rev A Pub_ID: 11421-Eng Rev 01

DHI Bro No. 8060.1.A.5