## Pressure Calibrator CA700



## **Pressure Calibrator**



New Standard for Field Calibration

Bulletin CA700-EN

www.yokogawa.com/ymi



YOKOGAWA 🔶

# **High Accuracy**

YOKOGAWA 🔶 CA700

200.000

LOOP POWER ON

20.000

Display Change Setting

F4

F5

1 HEASURE

100.00

100.00% MEASURE nA LOOP

Loop Save

F3

F2

# **New Standard for Field Calibration**

HOLD

MIN/ MAX

RELATIVE

SOURCE / MEASURE

ZERO

OVpk

Long Stabilit

ESC

## High Resolution



Usabili

The CA700 is a highly accurate and highly functional pressure calibrator specifically designed for the calibration of differential pressure and pressure transmitters, which are widely used in plant processes these days and are improving in terms of accuracy and functionality. The CA700 has achieved the highest accuracy and widest range in the portable class, enabling field calibration with greater accuracy than ever before.

loughness



# **Smart Calibration**

## High Accuracy and Long Stability

- Achieves the highest accuracy in the portable class
  - Basic accuracy: Pressure (measurement) / 0.01% rdg. Current/voltage (source/measurement) / 0.015% rdg.

## Rangeability

- Achieves the highest resolution and widest range in the portable class
  - 0.001 kPa (200.000 kPa range)

## User Support

- Strong support for field calibration and maintenance work
  - Calibration procedures of pressure transmitters and pressure switches are embedded.
  - "As Found", "As Left" data and error rate (%) can be recorded.

## Field Use

 IP54 dustproof and waterproof robust case enables use in harsh environments.

## Accessories

• Three high-performance hand pump models for different pressure ranges are available.



## High Performance and Functionality in a Compact Body

## High Accuracy and Long Stability

The highest accuracy in the portable class achieved with a silicon resonant sensor

The CA700 employs a silicon resonant pressure sensor with which Yokogawa has achieved the highest accuracy in the portable class of a 0.01% of reading for pressure measurement and 0.015% of reading for current and voltage measurement. This calibrator is ideal for input and output testing of differential pressure and pressure transmitters as it accurately measures the input and output and calculates the error rate.

## Rangeability

#### Has the highest resolution and the widest range in its class

The CA700 has achieved a resolution of 0.001 kPa (200.000 kPa range) which is 10-fold higher than that of general field calibrators. The excellent sensing characteristics of a silicon resonant sensor make it possible to achieve a very wide range and enable one CA700 calibrator to replace multiple field calibrators.

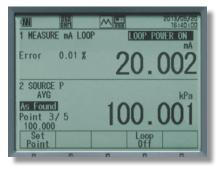
Silicon Resonant Sensor



## User Support

#### Strong support for field calibration and maintenance work

Calibration procedures for differential pressure and pressure transmitters are embedded, so routinely used as 50-percent step, up-and-down, 5-point calibration and 25-percent step, up-and-down, as well as 9-point calibration can be performed right out of the box. Calibration operation can be sped up by following the navigation instructions, resulting in increased efficiency of field work. Measurement data is automatically recorded to the calibrator so it can be saved to a USB memory stick or transferred to a PC as text data using a USB cable. Input and output values, error rate, date and time, and pass or fail can be displayed on a PC monitor.



250 OHM		2013/05/20 16:45:22
Result	and the second	1/1
Source	Measure	Error
kPa	mA	X
0.000	4.000	0.00
50.000	12.001	0.01
100.001	20.002	0.01
50.000	12.000	0.00
0.001	4.000	0.00
		Done

### Field Use

IP54 waterproof and dustproof robust case enables use of this calibrator in harsh environments

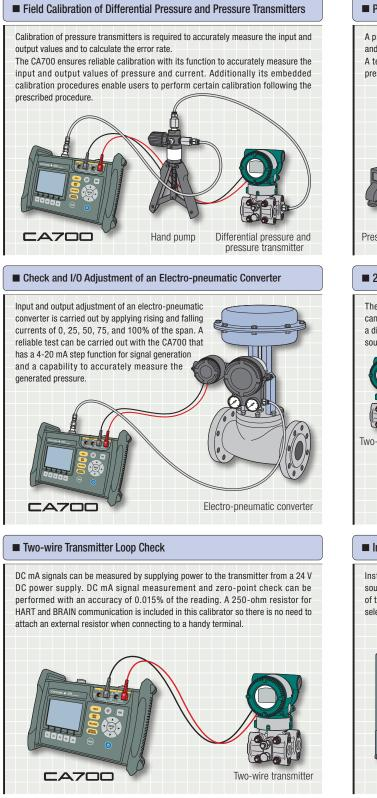
Calibration of pressure transmitters is usually carried out in harsh environments where there are many pipes and handrails or in wet areas. The CA700 has a robust case designed according to the IP54 waterproof and

dustproof standards. A shoulder strap can be attached to the calibrator to make it easy to carry around in the field. In addition, an easy-to-read LCD and tilt stand suitable for outdoor work exposed to direct sunlight extend the range of use of this calibrator from indoor bench use to outdoor field use.



5

## **Supports Various Applications**



#### Pressure Switch Test

A pressure switch test measures the pressure at the time when the contact opens and closes and the resistance at the time when the dead band contact closes. A test procedure is embedded to enable users to carry out a test following the prescribed procedure.



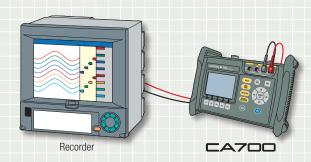
#### 20 mA SIMULATE (Two-wire Transmitter Simulator)

The CA700 can also be used as a transmitter simulator to carry out a loop test. It can absorb (SINK) the set current from an external voltage generating device (e.g., a distributor system or PLC) of instrumentation equipment. 4-20mA current can be sourced with an accuracy of 0.015% of the reading.



#### ■ Input Command Check and Adjustment of Recorders and Controllers

Instrumentation loop test and operation/command check can be performed by sourcing DC 1-5 V / 4-20 mA instrumentation signals with an accuracy of 0.015% of the reading. Furthermore, two patterns of linear sweep and step sweep can be selected (the sweep time can be specified from 15, 30, 45, and 60 sec).





## Three High-Performance Hand Pump Models Available



## Low Pressure Hand Pump 91051

- Ultra-compact hand pump
- Pressure generation range: -83 to 700 kPa
- Ideal for pressure adjustment in low pressure range
- Smooth pressurization with less internal leaking
- Strainer preventing debris from entering the pump included



### Pneumatic Hand Pump 91056

- High-performance small hand pump with a wide range of pressure generation
- Pressure generation range: -83 to 4000 kPa
- Pressure generation ranging from low to medium
   pressures
- Fine adjustment and pressure reduction possible with one hand
- Smooth pressurization with less internal leaking
- Strainer preventing debris from entering the pump included



### Hydraulic Hand Pump **91061**

- High-performance hand pump capable of generating a pressure of up to 70 MPa
- Pressure generation range: 0 to 70 MPa
- Easy grip operation to generate high pressures
- Smooth pressurization with less internal leaking
- Strainer preventing debris from entering the pump included

#### ■ Basic Specifications (Measurement Unit) 23°C±3°C

#### **Pressure Measurement**

Model	CA700-E-01	CA700-E-02	CA700-E-03			
Pressure type		Gauge				
Measurement range	Positive pressure: 0 to 200 kPa Negative pressure: -80 to 0 kPa	Positive pressure: 0 to 1000 kPa Negative pressure: -80 to 0 kPa	Positive pressure: 0 to 3500 kPa Negative pressure: -80 to 0 kPa			
Measurement display range	To 240.000 kPa	To 1200.00 kPa	To 4200.00 kPa			
Resolution	0.001 kPa	0.01 kPa	0.01 kPa			
Measurement accuracy *1 *2 (6 months after calibration)	Positive pressure 20 to 200 kPa: ±(0.01% of reading + 0.003 kPa) 0 to 20 kPa: ±0.005 kPa	Positive pressure: $\pm (0.01\% \text{ of reading} + 0.04 \text{ kPa})$	Positive pressure: $\pm$ (0.01% of reading + 0.15 kPa)			
(Tested after zero calibration)	Negative pressure: $\pm$ (0.2% of reading + 0.080 kPa)	Negative pressure: $\pm$ (0.2% of reading + 0.08 kPa)	Negative pressure: $\pm$ (0.2% of reading + 0.08 kPa)			
Measurement accuracy *1 *2 (1 year after calibration)	Positive pressure 20 to 200 kPa: ±(0.01% of reading + 0.010 kPa) 0 to 20 kPa: ±0.012 kPa	Positive pressure: $\pm$ (0.01% of reading + 0.08 kPa)	Positive pressure: $\pm$ (0.01% of reading + 0.30 kPa)			
(Tested after zero calibration)	Negative pressure: ±(0.2% of reading + 0.090 kPa)	Negative pressure: $\pm$ (0.2% of reading + 0.09 kPa)	Negative pressure: ±(0.2% of reading + 0.09 kPa)			
Response time *3	2.5 s or less					
Allowable input	2.7 kPa abs to 500 kPa gauge	2.7 kPa abs to 3000 kPa gauge	2.7 kPa abs to 4500 kPa gauge			
Internal volume	Approx. 6 cm <sup>3</sup>					
Temperature coefficient *4	±(0.001% of reading + 0.001% of full scale)/°C or less					
Influence of positional setup		Zero-point drift $\pm 0.3$ kPa or less				
Measurement fluid	Gas and liqui	id (non-corrosive, non-flammable, non-explosive, and nor	n-toxic fluids)			
Measurement fluid temperature *5		-10 to 50°C				
Pressure sensor		Silicon resonant sensor				
Pressure sensor element	Diaphragm					
Pressure display units	kPa and other units (Pa, hPa, MPa, mbar, bar, atm, mmHg, inHg, gf/cm², kgf/cm², mmH₂O@4°C, mmH₂O@20°C, ftH₂O@4°C, ftH₂O@20°C, inH₂O@4°C, inH₂O@20°C, Torr, psi )					
Input port		Rc 1/4 or 1/4 NPT female thread (selectable)				
Measurement unit material		Diaphragm: Hastelloy C276 and input port: SUS316				

#### **DC Current Measurement**

Range	Resolution	Measurement range	Measurement accuracy (1 year)	Remark
20 mA	1 µA	0 to ±20.000 mA	0.015% of reading + 3 µA	Input resistance: 10 $\Omega$ or less.
100 mA	10 µA	0 to ±100.00 mA	0.015% of reading + 30 µA	The maximum display is 1.2-fold of range.

#### **DC Voltage Measurement**

[	Range	Resolution	Measurement range	Measurement accuracy (1 year)	Remark
	5 V	0.1 mV	0 to ±5.0000 V	0.015% of reading + 0.5 mV	Input resistance: approx. 1 MΩ.
	50 V	1 mV	0 to ±50.000V	0.015% of reading + 5 mV	The maximum display is 1.1-fold of range.

#### 24 V Loop Power Supply

Supply voltage	Remark
24 V ± 1 V	Load current 24 mA when communication resistance OFF
24 V ± 6 V	Load current 20 mA when communication resistance ON

#### Basic Specifications (Generation Unit) 23°C±3°C

#### **DC Current Source**

Range	Resolution	Source range	Accuracy (1 year)	Remark (when communication resistance OFF)
20 mA	1 µA	0 to 20.000 mA	0.015% of setting + 3 µA	Compliance voltage: 24 V. The maximum setting is 1.2-fold of range.
20 mA SIMULATE	1 µA	0 to 20.000 mA	$0.015\%$ of setting + 5 $\mu$ A	External power supply: 5 to 28 V. The maximum setting is 1.2-fold of range.

#### **DC Voltage Source**

Range	Resolution	Source range	Accuracy (1 year)	Remark
5 V	0.1 mV	0 to 5.0000 V	0.015% of setting + 0.5 mV	Load resistance: 5 k $\!\Omega$ or more. The maximum setting is 1.1-fold of range.

#### Measurement Unit Common Specifications

- CMRR: approx. 120 dB (50/60 Hz)
- NMRR: approx. 60 dB (50/60 Hz)
- Measurement terminal maximum input: Voltage terminal 50 V DC
- Current terminal 120 mA
- Current terminal protective input: PTC protection
- Measurement unit voltage to ground: 50 V peak

#### Generation Unit Common Specifications

- $\bullet$  Generation load condition: C  $\leq$  0.1  $\mu F$ 
  - $L \le 10 \text{ mH}$
- Generation unit voltage limiter: Approx. 36 V
- Generation unit current limiter: Approx. 36 mA
- Generation unit voltage to ground: 42 V peak
- Sweep function: Step/Linear
- \*1: Zero-point calibration condition: Under atmospheric pressure \*2: Yokogawa's pressure standards accuracy is excluded.
- \*3: Conditions of response time measurement:
- The response time is defined as the time for the readout to settle within  $\pm 1\%$  of the full scale from the time when the positive pressure is released to atmosphere when it is at its full-scale value (where the input unit is under no load).
- \*4: Full scale of each model
- CA700-E-01: Positive pressure 200 kPa and negative pressure 80 kPa CA700-E-02: Positive pressure 1000 kPa and negative pressure 80 kPa CA700-E-03: Positive pressure 3500 kPa and negative pressure 80 kPa
- \*5: Liquid temperature 5 to 50°C



Unit: mm

#### General Specifications

<b>N</b>	
Display	Dot matrix LCD (320x240 dots)
Backlight	LED
Display refresh rate	Approx. 300ms (3 times/sec)
Warm-up time	Approx. 5 minutes
Power supply	Six alkaline AA batteries
Battery life	Approx. 35 hours when measuring current with the 24 V loop power supply OFF and approx 10 hours with the 24 V loop power supply ON
Auto power-off	Approx. 60 minutes (the function can be disabled)
Insulation resistance	100 M $\Omega$ or more (500 VDC) between the input terminal and case and between the input port and case
Withstand voltage         500 VAC for 1 minute between the input terminal and case and between the input port and case	
Protection grade IP54 dustproof and waterproof structure	
Dimensions Approx. 264 (W) x 188 (H) x 96 (D) mm, excluding protrusions	
Weight Approx. 2kg (including batteries)	
Compliance standards	Safety: EN61010-1, EN61010-2-030, contamination class 2
	EMC: EN61326-1 Class A, EN55011 Class A Group 1
Operating temperature / humidity ranges	-10 to 50°C and 20 to 80%RH (no condensation)
Storage temperature / humidity ranges	-20 to 60°C and 20 to 80%RH (no condensation)
Interfaces	Select and switch between USB A mass-storage device, USB mini-B communication device class, and mass storage class
External sensor	The dedicated external sensor PM100 (optional) can be connected to the CA700 via a connector
Accessories*	A set of 1.7m long black and red lead wires with alligator clips for generation and measurement, six alkaline AA batteries, R1 1/4" – 1/8" NPT female thread x 1, ferrite core x 2, R 1/4" – 1/4" NPT female thread x 1, accessory case, instruction manual (CD), startup guide, shoulder strap
	depending on the suffix code ( D1 and D2). For details, rater to "CA700 Accessratios" on the part page

■ CA700 External Dimensions

6

\_\_\_\_\_

\* The type of the included conversion connector varies depending on the suffix code (-P1 and -P2). For details, refer to "CA700 Accessories" on the next page.

#### Number of Data Records

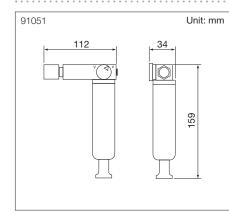
Device operation status		Number of data records that can be saved	Number of files that can be saved
Measurement / Source	Save	2000	45
MedSulement / Source	Logging	2000	45
Leak test		2000	45
Transmitter calibration	As Found	9	250
(Number of calibration points: 5)	As Left	9	250
Pressure switch calibration	As Found	1	250
Pressure switch cambration	As Left	1	250

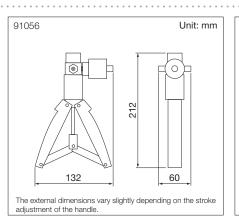
\* The maximum number of files is 250. \* The total data capacity is approx. 3.5 MB

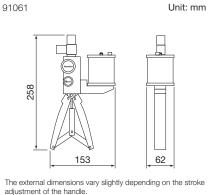
#### Hand Pump Specifications

Product name	Model	Pressure generation range	MWP (maximum working pressure)	Connection port	Pressurized media
Hand Pump (Low Pressure)	91051	-83 to 700 kPa	1000 kPa	1/8" NPT female thread	Air
Hand Pump (Pneumatic)	91056	-83 to 4000 kPa	5100 kPa	1/8" NPT female thread / 1/4" NPT female thread	Air
Hand Pump (Hydraulic)	91061	0 to 70 MPa	70 MPa	1/4" NPT female thread / 1/4" NPT female thread	Liquid

#### Hand Pump External Dimensions







þ

188

Æ

96

0

0000 0 

0  $\bigcirc$ 

 $\frown$ ÌÌ

264

Θ

#### Model and Suffix Code

#### CA700 Product name Suffix code Model CA700 General use type –E All countries except Japan -01 Gauge pressure: 200kPa -02 Gauge pressure: 1000kPa -03 Gauge pressure: 3500kPa Pressure Calibrator –U1 Metric units\*1 –U2 Metric units and non-metric units –P1 Rc 1/4" female thread 1/4" NPT female thread –P2

\*1: Only kPa, Pa, hPa, MPa, mbar, bar, atm are available.

#### Separately Sold Accessories \*2

Product name	Model	Specification
riouuci name Wouer		opecification
Carrying Case	93050 Bag for the calibrator, accessories, and peripheral devices	
Grabber Clip	98026	A set of separate red and black clips (for 2 m long wires)
Cleaning Unit *3 91040 Can connect to -P1 or -P2, input and output port are Rc1/8" female thread		Can connect to -P1 or -P2, input and output port are Rc1/8" female thread
Cleaning Unit *3	91041	Can connect to –P1 or –P2, input and output port are 1/8" NPT female thread

\*2: These accessories are not included in the CA700 calibrator package. \*3: Available to clean the pressure sensor of main unit (CA700) after liquid pressure measurement.



#### CA700 Accessories \*4

Product name	Model	Specification
Connector *5	91080	R 1/4" male thread to 1/8" NPT female thread conversion connector (for -P1)
Connector *5	91081	R 1/4" male thread to 1/4" NPT female thread conversion connector (for -P1)
Connector *6	91082	1/4" NPT male thread to 1/8" NPT female thread conversion connector (for -P2)
Lead Wires for Source / Measurement	98064	Red and black alligator clip lead wires, 1.7 m long
Accessory Bag	B9108XA	For lead wires and connector

\*4: Included in the CA700 calibrator package at the time of purchase.
\*5: Included in the package when suffix code –P1 is selected.
\*6: Included in the package when suffix code –P2 is selected.

#### Connector 91080

(R 1/4" male thread to 1/8" NPT female thread)

#### Connector 91081 (R 1/4" male thread to 1/4" NPT female thread)







#### Connector 91082 (R 1/4" NPT male thread to 1/8" NPT female thread)





#### Model and Suffix Code

Pressure Hand Pump Kits \*7

Product name	Model	Specification		
Hand Pump Kit (Low Pressure)	91050	Hand pump (91051), connector set (91052), case (93052)		
Hand Pump Kit (Pneumatic)	91055	Hand pump (91056), connector set (91057), case (93053)		
Hand Pump Kit (Hydraulic)	91060	Hand pump (91061), connector set (91062), case (93053)		

\*7: These accessories are not included in the CA700 calibrator package at the time of purchase.








#### Hand Pump Kit Accessories \*8

Product name	Model	Specification			
Hand Pump (Low Pressure)	91051	Hand pump: -83 to 700 kPa (pressure generation range)			
Hand Pump (Pneumatic)	91056	Hand pump: -83 to 4000 kPa (pressure generation range)			
Hand Pump (Hydraulic)	91061	Hand pump: 0 to 70 MPa (pressure generation range)			
Hand Pump Connector (Low Pressure)	91052	Connector set for the 91051 (quick adapter, pressure conversion adapter, flexible hose, sealing tape)			
Hand Pump Connector (Pneumatic)	91057	Connector set for the 91056 (quick adapter, sealing cap, flexible hose, sealing tape, and hex wrench)			
Hand Pump Connector (Hydraulic)	91062	2 Connector set for the 91061 (high-pressure hose, quick adapter, conversion adapter, sealing tape, and hex wr			
Hand Pump Case (Low Pressure)	93052	Case for the 91051 (91051, 91052, and instruction manual)			
Hand Pump Case (Pneumatic/Hydraulic)         93053         Case for the 91056/91061 (91056, 91057, 91061, 9106		Case for the 91056/91061 (91056, 91057, 91061, 91062, and instruction manual)			

\*8: These accessories are included in the hand pump kit (91050, 91055, and 91060) at the time of purchase. They can also be purchased separately.







Hand Pump Connector (Low Pressure) 91052

Hand Pump Case (Low Pressure)

93052



Hand Pump Connector (Pneumatic) 91057



Hand Pump Case (Pneumatic/Hydraulic) 93053



Hand Pump Connector (Hydraulic) 91062

#### Related Products

#### PC-based field device management tool

- Multi-vendor, multi-protocol support BRAIN, FOUNDATION<sup>™</sup> Fieldbus H1, HART®, PROFIBUS and ISA100.11a
- Automatic device data acquisition upon connection to a device or a segment (Segment Viewer)
- Easy acquisition and diagnosis of device status(Device Viewer)
- Categorization, sorting and filtering (History)
- Multi-parameter set-up (Parameter Manager)

## **Field** Mate

Versatile Device Management Wizard

#### **Highly Accurate All-In-One Calibrator**

- Dual display of source and measurement with an accuracy of 0.02%
- · Multiple sources and measurements of DCV, DCmA, Ω, TC, RTD, Hz, and PULSE
- 24 V loop power supply and output signal measurement at the same time
- · Current sink function to simulate a transmitter
- · A variety of sweep functions selectable (Step, Linear, Program, and Sweep)
- Three power supply options available (AA batteries, AC adapter [sold separately], and NiMH batteries [sold separately])

#### Handy Calibrator **CA150**

#### Clamp-on Measurement of 4-20 mA Instrumentation Signals

- · Process signal measurement with no need to disconnect a loop
- Accuracy 0.2% + 5 dgt and resolution 0.01 mA
- Simultaneous display of percentage (%) of the measured value and span
- · LED backlight ideal for measuring in dark places
- Thick signal wire with a diameter of up to 6 mm can be clamped easily.

#### Clamp-on Process Meter **CL420**

vigilantplant.

The clear path to operational excellence



11111

ſ

#### Handheld Terminal for BRAIN Communication

- Online monitoring and communication.
- · Easy setup and alteration procedures in English prompting interactive sequences.
- · Diagnostics/security with error messages. ( Selfcheck function, Security code protection of setpoints, Low battery voltage alarm and Automatic power-off)
- · Printer prints out tag numbers and other parameters on the spot.



#### **BRAIN** Terminal **BT200**

#### Best-Selling Field Calibrator Model with High Performance and Low Price

- · Small, light, and high performance at a low price
- Source and measurement of DCV, DCmA, Ω, TC, RTD, Hz, and PULSE
- DMM-like operation with a rotary switch
- · Source and measurement (counting) of dry contact pulses



#### Handy Calibrator **CA71**

#### Safety DMM Equipped with a Loop Power Supply and 4-20 mA Output

- · 24 V loop power supply and measures output signal at the same time
- Resistor (250Ω) for HART and BRAIN communication embedded and selectable.
- Transmitter simulation (current sink) function
- Step, Auto-step, and Linear sweep functions are selectable
- 6,000-count DMM function
- EN61010-1 CATIV600V and CATIII1000V safety design

**Process Multimeter CA450** 





- Before using the product, read the instruction manual carefully to ensure proper and safe operation.

VigilantPlant is Yokogawa's automation concept for safe, reliable, and profitable plant operations. VigilantPlant aims to enable an ongoing state of Operational Excellence where plant personnel are watchful and attentive, well-informed, and ready to take actions that optimize plant and business performance.

YOKOGAWA METERS & INSTRUMENTS CORPO Global Sales Dept. /Phone: +81-422-52-6237 Fa	Represented by:			
YOKOGAWA CORPORATION OF AMERICA YOKOGAWA EUROPE B.V. YOKOGAWA SHANGHAI TRADING CO., LTD. YOKOGAWA ELECTRIC KOREA CO., LTD. YOKOGAWA ENGINEERING ASIA PTE. LTD. YOKOGAWA INDIA LTD. YOKOGAWA ELECTRIC CIS LTD. YOKOGAWA AMERICA DO SUL LTDA. YOKOGAWA AMERICA DO SUL LTDA.	Phone: +31-88-4641000 Phone: +86-21-6239-6363 Phone: +82-2-2628-3810 Phone: +65-6241-9933 Phone: +91-80-4158-6396 Phone: +7-495-737-78-68 Phone: +55-11-5681-2400 Phone: +973-17-358100	Facsimile: +82-2-2628-3899 Facsimile: +65-6241-9919 Facsimile: +91-80-2852-1442 Facsimile: +7-495-737-78-69	tmi.yokogawa.com/	YMI-VP-BU-S-EN02

ACT







KNOW