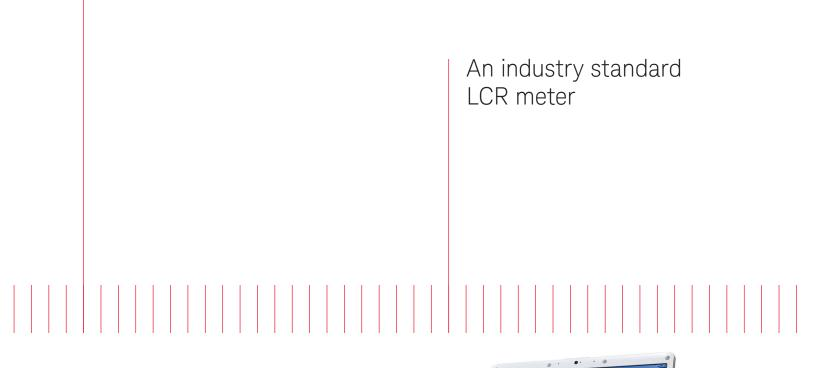
# Keysight Technologies E4980A Precision LCR Meter 20 Hz to 2 MHz







# An Industry Standard LCR Meter

Keysight Technologies' E4980A precision LCR meter provides the best combination of accuracy, speed, and versatility for a wide range of component measurements. Offering fast measurement speed and

### Fast measurement speed

The E4980A offers excellent

- speed:
  - 5.6 ms (SHORT)<sup>2</sup>
  - 88 ms (MED)<sup>2</sup>
- 220 ms (LONG)<sup>2</sup>

## High-resolution LCD display

Full, 7-digit display and 6 display modes for clear and easy viewing.

outstanding performance at both low and high impedance ranges, the E4980A is the ultimate tool for general R&D and manufacturing test of components and materials.


### Accurate measurements

Exceptionally low noise at both low and high impedance for evaluating the characteristics of inductors and capacitors with excellent accuracy and repeatability.

- 0.05% basic impedance accuracy
- 1/2/4m cable extension capability
- Open/Short/Load correction

## USB interface

(memory devices only) Easily save measurement states, data logs, and screen captures to USB memory devices.



# DC source<sup>1</sup>

Low noise DC source port provides more measurement flexibility. The DC source enables a one-box solution, making an additional DC source or multimeter unnecessary.

– 0 to ± 10 V <sup>1</sup>

100  $\mu$ V to 2 Vrms/20 Vrms<sup>1</sup> variable test signals Provides high signal levels to evaluate the AC voltage characteristics of your devices.

# DC bias

Built-in, wide, DC-voltage-bias-range source provides accurate bias dependency evaluation for semiconductor wafer, C, L, and material measurements.

- 1.5 V and 2 V (standard)
- -0 to  $\pm 40$  V<sup>1</sup>
- Auto bias polarity control<sup>1</sup> www.keysight.com/find/e4980a

#### 1. Option E4980A-001 required.

 Measurement time at 1 MHz. Supplemental information. For additional details, refer to the E4980A/E4980AL data sheet (literature number 5989-4435EN).

# Key Features

## Accurate measurements

Exceptionally low noise at both low and high impedance to improve test quality.

- -0.05 % basic impedance accuracy
- Open/Short/Load compensation support
- Cable extension (1/2/4m) support

## Fast measurement speed<sup>1</sup>

Fast speed provides more throughput reducing cost of test.

- -5.6 ms (SHORT)
- -88 ms (MED)
- -220 ms (LONG)

# Compact and light weight

Small size for easy transportation

- 370 (W) x 105 (H) x 390 (D) mm
- 5.3 kg (11.7 lb.)

# Measurement versatility

- 20 Hz to 2 MHz test frequency with 4-digit resolution at any frequency
- -16 impedance parameters
- 100  $\mu V$  to 2 Vrms, 1  $\mu A$  to 20 mA variable test signal
- Auto-level control
- 201 points of programmable list sweep

### Option E4980A-001 power and DC bias enhancement


- -0 to 20 Vrms/100 mArms test signal
- Built-in 40 V DC bias with 0.3 mV resolution
- Built-in 10 V DC source
- DC resistance, DC current, and DC voltage measurement capability

# Standard LAN/USB/GPIB interface

Flexible PC connectivity and fast transfer speed

- 10/100 Base-T LAN
- USB (USBTMC) interface
- GPIB for robust instrument control and test automation

## External trigger



# Optional handler and scanner interfa

Two interface options to choose from:

- Handler interface with 9 BIN outputs (Option E4980A-201)
- Scanner interface with 128 multi-channel corre (Option E4980A-301)





1. Measurement time at 1 MHz. Supplemental information. For additional details, refer to the E4980A data sheet (literature number 5989-4435EN).

# Accurate, Fast Measurements up to 2 MHz

# Accurate measurements provide design and test confidence

# Broad range impedance measurements

The E4980A LCR meter offers excellent performance for all impedance measurements.

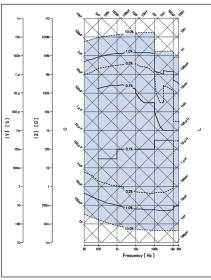
Reliable measurement performance is needed to meet the test requirements of today's latest devices. Only the E4980A offers fast measurement speed and outstanding performance within "both" low and high impedance ranges with exceptional dissipation factor accuracy.

# Stable small ESR/low impedance measurements

The equivalent series resistance (ESR) of capacitors is becoming smaller and smaller to meet high-speed and low power-consumption circuit needs; and is difficult to measure. The E4980A provides exceptional measurement stability.

# Exceptionally accurate, high impedance measurements

The capacitance values of chip-capacitors and semiconductor wafers are now down to femto-farad (fF) range. Thus, very stable and accurate high impedance measurements are required for higher yields and design reliability. Surpassing Keysight's previous industry-standard LCR meter (4284A), the E4980A further improves measurement stability for these small capacitance devices.



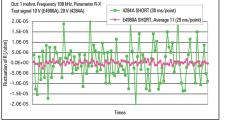


Figure 2. Low impedance evaluation (1 m $\Omega$  at 100 kHz).

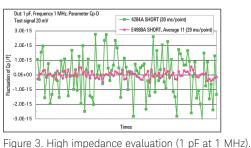


Figure 1. 10% impedance measurement accuracy range. Test signal 1 Vrms, MED mode, cable 0m.

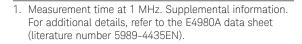
# Offering the industry's best combination of speed and accuracy

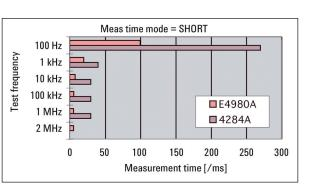
# Fast measurement speed for more throughput in manufacturing

- 5.6 ms per point at 1 MHz with SHORT mode<sup>1</sup>
- 88 ms per point at 1 MHz with MED mode<sup>1</sup>
- 220 ms per point at 1 MHz with LONG mode<sup>1</sup>

# Average function (up to 999)

Enables users to improve measurement repeatability.







# Versatile Measurement Capability to Meet your Application Needs

# Powerful features increase test reliability and efficiency



Six convenient display modes Select one of six display modes to suit your particular measurement needs.

- Normal view for a data overview
- Large display view for enhanced readability
- BIN No. view for measurement comparison and device sorting
- BIN count view for statistical evaluation
- LIST sweep view for continuous data
- Blank page view for ultimate speed (Turns off display to save refresh time.)

## 201 points list sweep

Frequency, measurement range, and stimulus conditions, can be set as list parameters (max 201 points). You can choose two parameters independently to test under a variety of measurement conditions.

# DC resistance measurement

For inductor measurement, Ls or Lp and Rdc parameters can be measured at the same time.

## E4980A power and DC bias enhancement (Option E4980A-001)

20 Vrms test signal (Opt. 001) A powerful AC test signal provides up to 20 Vrms, 100 mArms (maximum). This allows you to evaluate AC level dependency without an external amplifier. DC parameter measurement (Opt. 001) Simultaneously measure DC voltage and DC current as well as impedance. Leakage current measurements are available for capacitance evaluation.

### 40 V DC bias (Opt. 001)

Built-in, wide range (± 40 Vdc/100 mA) DC bias source enables accurate DC bias verses impedance evaluation.

### DC source (Opt. 001)

Provides an additional, independent DC source port to expand the flexibility of DC control and bias applications. For example, this option enables measurement of three terminal devices, allowing you to control your DUT, add extra bias, and control additional devices at the same time.



Figure 8. Vdc ldc measurements

<list MODE</list 	r Sweep di: Seq	SPLAY>				PREV PAGE
	FREQ[Hz]	Cp[F]		D[-]	CMP	NEXT
191	119.1 k	999.442	f	2.02263		PAGE
192	119.2 k	999.434		2.06183		THE
193	119.3 k	999.486		2.04843		
194	119.4 k	999.476		2.01826		
195	119.5 k	999.497		2.02726		
196	119.6 k	999.466		2.00342		
197	119.7 k	999.477		2.07176		
198	119.8 k	999.496		2.08966		
199	119.9 k	999.480		2.04773		
200	120 k	999.457		2.02296		

Figure 6. List sweep mode

KMEAS D	and the second			MEAS DISPLAY
func Freq Level	Ls-Rdc 1 MHz 1 V	RANGE BIAS MEAS TIME	AUTO Ø V MED	BIN No+
Ls	5.6	31952	nH	BIN COUNT
Rd	c 100	.4456	mΩ	LIST
VAC 1	10576 mV	TAC	10 0/02 -4	SWEEP
VDC	.10536 mV  n,OPEN	IAC IDC CH	10.0402 mA  	SWEEP DISPLAY BLANK

Figure 7. DCR measurement

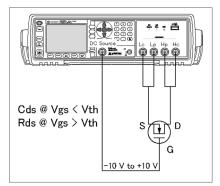


Figure 9. Measurement using DC source

# Exceeding Expectations in Productivity

# Support for a large variety of test fixtures

The E4980A can be used with over twenty fixtures to meet a variety of evaluation needs; from materials to SMD components. Also, built-in compensation functions minimize the influence of test fixtures.

# USB memory support

The front panel USB memory interface allows you to quickly and easily save state files, measurement log data, and display images to an external USB memory device (mass storage).



Figure 11. Example of use with USB storage device

# PC connectivity

Standard GPIB/LAN/USB control interfaces provide a variety of paths for controlling the instrument. Using a LAN cable, you can even control the E4980A with a computer and Web browser.

# Scanner or handler interface options

The E4980A offers an optically-isolated 9-BIN handler (Option 201) for integration into handler systems. A 128-channel scanner interface (Option 301) facilitates applications requiring a component scanner. Both interfaces have standard compatibility with other LCR system instruments (e.g. 4284A/88A/78A, etc.) for easy integration into systems. The multi-compensation function enables open/short/load compensations to perform scanning measurements independently in each scanner channel. This minimizes inconsistency in measured values between channels for more accurate measurements throughout the scanner system.



Figure 10. The E4980A LCR meter offers support for a wide variety of test fixtures



Figure 12. The E4980A LCR meter can conveniently be controlled over LAN with a computer and a Web browser

# Materials measurements with N1500A measurement suite

The N1500A Option 006 supports the E4980A with the 16451B and 16452A for materials measurements. The N1500A's easy-to-use user interface for calibration, limit test, and report generation functions provide versatility when making materials measurements. The N1500A can run on an external PC.



# Upgradability

Upgrade options such as E4980AU-001 (power and DC bias enchancement), E4980AU-201 (handler interface), E4980AU-301 (scanner interface) allow you to maximize the ROI. Refer to the configuration guide for more details.

# To our 4284A/4279A LCR Users, the E4980A Provides Even Greater Value!

### Enhanced test efficiency

Both the Keysight 4284A Precision LCR Meter and 4279A 1 MHz C-V Meter have long been recognized as industry standard equipment for a wide range of impedance measurement applications.

The E4980A LCR combines fast, accurate measurements with powerful features to enhance your measurement efficiency and make your job easier.

### High compatibility to ease migration

Almost all E4980A functions are compatible with the 4284A and 4279A, enabling users to migrate to the E4980A with ease. For detailed migration information, refer to the technical overview, Migrating from a Keysight 4284A to a Keysight E4980A Precision LCR Meter and Migrating from a Keysight 4279A to a Keysight E4980A Precision LCR Meter available on our Web site. www.keysight.com/find/E4980A

# Key specifications and function compatibility

	E4980A Precision LCR	4284A Precision LCR	4279A C-V meter
Frequency	20 Hz to MHz	20Hz to 1 KHz	1 MHz
Test signal level	0 to 2 Vrms/0 to 20 mArms 0 to 2 Vrms/0 to 100 mArms <sup>1</sup>	0 to 2 Vrms/0 to 20 mArms 0 to 2 Vrms/0 to 200 mArms <sup>2</sup>	20 m, 50 m, 100 m, 200 m, 500 m, 1 Vms
Auto level control (ALC)	Yes	Yes	No
DC bias capability	Built-in 1.5 V, 2 V ± 40 V <sup>1</sup>	Built-in 1.5 V, 2 V ± 40 V <sup>2</sup>	Built-in ± 38 V External bias input
DC source	± 10 V <sup>1</sup>	No	No
Programmable list sweep	201 points	10 points	51 points
Remote control	GPIB, LAN, USB	GPIB	GPIB
Web browser control	Yes	No	No
Control commands	4284A compatible	4284A unique	4279A unique
Basic accuracy	0.1% @ SHORT 0.05% @ MED/LONG	0.1% @ SHORT 0.05% @ MED/LONG	0.1% @ SHORT
Parameters	Cp-D/Q/G/Rp, Cs-D/Q/Rs, Lp- D/Q/G/Rp, Ls-D/Q/Rs, R-X, Z-Ød/Ør, G-B, Y-Ø/Ør Lp-Rdc, Ls-Rdc, Vdc-Idc <sup>1</sup>	Cp-D/Q/G/Rp, Cs-D/Q/Rs, Lp-D/Q/G/Rp, Ls-D/Q/Rs, R-X, Z-Ød/Ør, G-B, Y-Ø/Ør	C-D/Q/ESR/G
Measurement time mode (SHORT/MED)	Standard model 330 ms/380 ms @ 20 Hz 20 ms/110 ms @ 1 kHz 7.7 ms/92 ms @ 10 kHz 5.7 ms/89 ms @ 100 kHz 5.6 ms/88 ms @ 1 MHz 5.6 ms/88 ms @ 2 MHz Entry model (E4980A-005) 1040 ms / 1150 ms @ 20 Hz 240 ms / 380 ms @ 100 Hz 37 ms / 200 ms @ 1 kHz 25 ms / 180 ms @ 100 kHz 23 ms / 180 ms @ 10 kHz 23 ms / 180 ms @ 1 MHz 23 ms / 180 ms @ 1 MHz 23 ms / 180 ms @ 2 MHz	1500 ms / 1500 ms @ 20 Hz 270 ms / 400 ms@ 100 Hz 40 ms / 190 ms@ 1 kHz 30 ms / 180 ms@ 10 kHz 30 ms / 180 ms@ 100 kHz 30 ms / 180 ms@ 1 MHz	10 ms @ 1 MHz (List sweep mode, bias ON)
Storage devices	Internal/USB memory	Internal/memory card	Internal
Cable lengths	0, 1, 2, 4, m	0, 1, 1 <sup>3</sup> , 4 <sup>3</sup> , m	0, 1, 2, m
0			
Cabinet dimensions (mm)	370 (W) x 105 (H) x 390 (D) mm	426 (W) x 177 (H) x 498 (D) mm	426 (W) x 177 (H) x 498 (D) mm

1. Option E4980A-001 required. 2. Option 4284A-001 required. 3. Option 4284A-006 required.

# Ordering Information

E4980A	Precision LCR Meter, 20 Hz to 2 MHz (ultimate accuracy	Interface optic E4980A-710	No interface
	and speed)		Handler interface
E4980A-005	Entry Model Precision LCR Meter, 20 Hz to 2 MHz (same accuracy,	E4980A-301 S	Scanner interface
	less speed )	Additional opt	ions
		E4980A-ABA	Add hardcopy user's guide
Power and D	C bias enhancement option		(English)
E4980A-001 F	ower and DC bias enhancement	E4980A-ABJ	Add hardcopy users guide (Japanese)
DCR measure	ement option (mandatory)	E4980A-1A7	Add ISO 17025 compliant
E4980A-200	DCR measurement		calibration
		E4980A-1CM <sup>1</sup>	Add rack mount kit

## Power/DC bias related options (select one of two options below)

Features	E4980A Standard model	E4980A-001 Power and DC bias enhancement
AC test signal	0 to 2 Vrms, 20 mArms	0 to 2 Vrms, 20 mArms
DC bias	1.5 V and 2 V	0 to ±40 V, ±100 mA
DC Source	-	Yes ( 0 to ±10V)
DCR/DCI/DCV measurement	-	Yes
Auto bias polarity control	-	Yes

## Interface related options (select two of three options below)<sup>2</sup>

Options	E4980A-710	E4980A-201	E4980A-301
	No Interface	Handler interface	Scanner interface
Function	Blank panel	Enables connection to handler system	Enables connection to scanner system

## Web Resources

Visit our E4980A Web site for additional product information and literature. www.keysight.com/find/E4980A

LCR meters & Impedance Measurement Products www.keysight.com/find/impedance

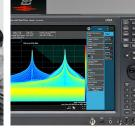
1.

A carrying handle is included with the standard option. Two interface slots on the rear panel must be filled by selecting two different interface options: 2. E4980A, -201, -301 and -710. However, if only a GPIB interface is required, two blank panels

## Evolving Since 1939

Our unique combination of hardware, software, services, and people can help you reach your next breakthrough. We are unlocking the future of technology. From Hewlett-Packard to Agilent to Keysight.







myKeysight

#### myKeysight

www.keysight.com/find/mykeysight

A personalized view into the information most relevant to you.

#### http://www.keysight.com/find/emt\_product\_registration

Register your products to get up-to-date product information and find warranty information.

#### KEYSIGHT SERVICES Accelerate Technology Adoption. Lower costs.

#### Keysight Services www.keysight.com/find/service

Keysight Services can help from acquisition to renewal across your instrument's lifecycle. Our comprehensive service offerings—onestop calibration, repair, asset management, technology refresh, consulting, training and more—helps you improve product quality and lower costs.



#### Keysight Assurance Plans www.keysight.com/find/AssurancePlans

Up to ten years of protection and no budgetary surprises to ensure your instruments are operating to specification, so you can rely on accurate measurements.

#### **Keysight Channel Partners**

#### www.keysight.com/find/channelpartners

Get the best of both worlds: Keysight's measurement expertise and product breadth, combined with channel partner convenience.

www.keysight.com/find/e4980a

#### For more information on Keysight Technologies' products, applications or services, please contact your local Keysight office. The complete list is available at: www.keysight.com/find/contactus

#### Americas

Canada	(877) 894 4414
Brazil	55 11 3351 7010
Mexico	001 800 254 2440
United States	(800) 829 4444
Acia Decific	

#### Asia Pacific

Australia	1 800 629 485
China	800 810 0189
Hong Kong	800 938 693
India	1 800 11 2626
Japan	0120 (421) 345
Korea	080 769 0800
Malaysia	1 800 888 848
Singapore	1 800 375 8100
Taiwan	0800 047 866
Other AP Countries	(65) 6375 8100

#### Europe & Middle East

Austria	0800 001122
Belgium	0800 58580
Finland	0800 523252
France	0805 980333
Germany	0800 6270999
Ireland	1800 832700
Israel	1 809 343051
Italy	800 599100
Luxembourg	+32 800 58580
Netherlands	0800 0233200
Russia	8800 5009286
Spain	800 000154
Sweden	0200 882255
Switzerland	0800 805353
	Opt. 1 (DE)
	Opt. 2 (FR)
	Opt. 3 (IT)

United Kingdom

For other unlisted countries: www.keysight.com/find/contactus (BP-9-7-17)

0800 0260637

**DEKRA** Certified

www.keysight.com/go/quality Keysight Technologies, Inc. DEKRA Certified ISO 9001:2015 Quality Management System

This information is subject to change without notice. © Keysight Technologies, 2013 - 2014, 2017, 2018 Published in USA, February 12, 2018 5989-4235EN www.keysight.com

